GREENHECK Combination FIRE SMOKE DAMPERS Model FSDGB-211

Steel 3V Blades

Application

Model FSDGB-211 is a combination fire smoke damper with 3V style blades. The FSDGB-211 has been qualified to Standard GB 15931-1995 for operation and closure in emergency fire smoke situations. Model FSDGB-211 may be installed vertically (with blades running horizontal) or horizontally and is rated for airflow and leakage in either direction.

Ratings

Standard GB 15931-1995 10 m/s (2000 fpm) Velocity: Pressure: 1kPa (4 in. wg)

Standard Construction

Frame:	127mm x 25.4 mm (5 in. x 1 in.) 1.24mm galvanized steel hat channel with reinforced corners. A low profile head and sill are used on sizes less than 432mm (17 in.) high to maximize free area and performance.
Blades:	1.24mm (16 ga.) galvanized steel, reinforced with 3 longitudinal structurally designed vee's.
Seals:	Extruded silicone rubber blade seals. Flexible stainless steel jamb seals.
Linkage:	Concealed in jamb.
Axles:	12.7 mm (½ in.) dia. plated steel.
Bearings:	Bronze sleeve type.
Fusible Link:	280° C
e Limitations	
Minimum Size:	204mm W x 152mm H

Siz

Maximum Size:

(8 in. W x 6 in. H)

Single Section: **Multiple Section:** 813mm W x 914mm H (32 in. W x 36 in. H) 1626mm W x 914mm H (64 in. W x 36 in. H)

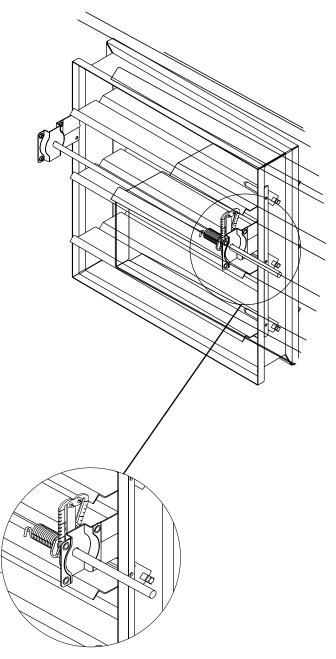
Optional Features

- Stainless steel bearings
- OCI (Open closed indication switches)
- Retaining Angles
- Transitions (C, O, R)
- Sealed transitions and sleeves
- · Sleeve with integral flange on both sides





Greenheck Kunshan Co. Ltd. and Greenheck Fan Corporation certifies that the model FSDGB-211 shown herein is licensed to bear the AMCA Seal. The ratings shown are based on tests and procedures performed in accordance with AMCA Publication 511 and comply with the requirements of the AMCA Certified Ratings Programs. The AMCA Certified Ratings Seal applies to air performance ratings only.



*W & H dimensions furnished approximately 6mm (1/4 in.) undersize.

(Add sleeve thickness for overall sleeved damper dimension) Right hand drive is shown. Left hand drive is available upon request.

Pressure Drop Data

This pressure drop testing was conducted in accordance with AMCA Standard 500-D using the three configurations shown. All data has been corrected to represent standard air at a density of 1.201 kg/m³.

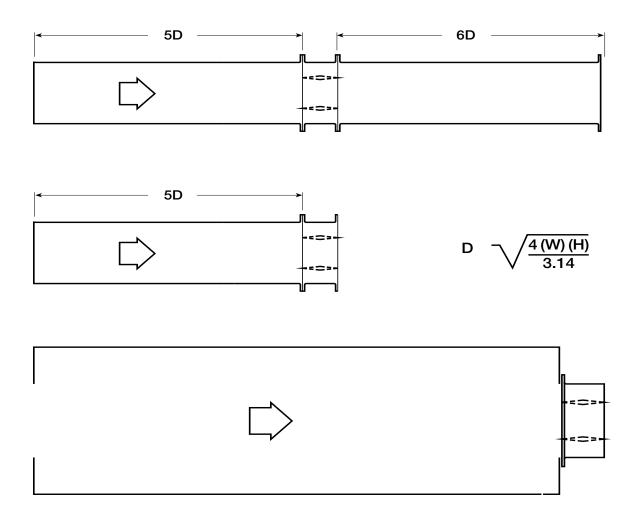
Actual pressure drop found in any HVAC system is a combination of many factors. This pressure drop information along with an analysis of other system influences should be used to estimate actual pressure losses for a damper installed in a given HVAC system.

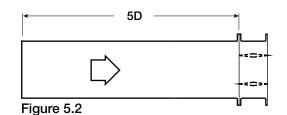
AMCA Test Figures

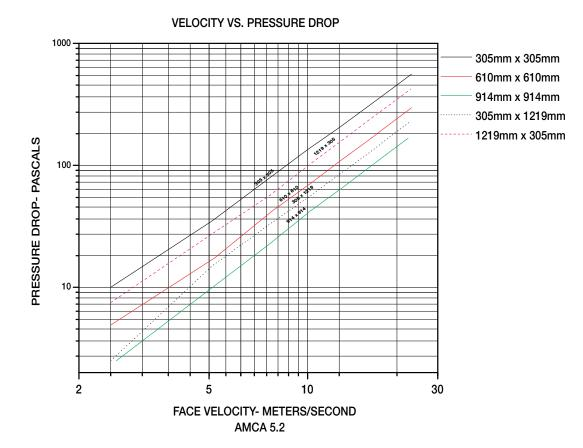
Figure 5.3 Illustrates a fully ducted damper. This configuration has the lowest pressure drop of the three test configurations because entrance and exit losses are minimized by straight duct runs upstream and downstream of the damper.

Figure 5.2 Illustrates a ducted damper exhausting air into an open area. This configuration has a lower pressure drop than Figure 5.5 because entrance losses are minimized by a straight duct run upstream of the damper.

Figure 5.5 Illustrates a plenum mounted damper. This configuration has the highest pressure drop because of extremely high entrance and exit losses due to the sudden changes of area in the system.







305mm x 305mm	
Velocity (m/s)	Pressure Drop (Pa)
2.5	10
5.1	35
7.7	80
10	135
12.6	207
15.5	311
17.8	411
20.8	561

610mm x 610mm		
Velocity (m/s)	Pressure Drop (Pa)	
2.5	5	
5.2	17	
7.8	42	
10.3	72	
12.9	115	
15.4	162	
18.1	224	
20.8	296	

914mm x 914mm	
Velocity (m/s)	Pressure Drop (Pa)
2.6	3
5.1	10
7.6	22
10.2	42
12.7	65
15.3	95
17.7	127
20.3	167

305mm x 1219mm	
Velocity (m/s)	Pressure Drop (Pa)
2.5	3
5.1	15
7.6	32
10.3	57
12.9	90
15.3	125
18	174
20.5	227

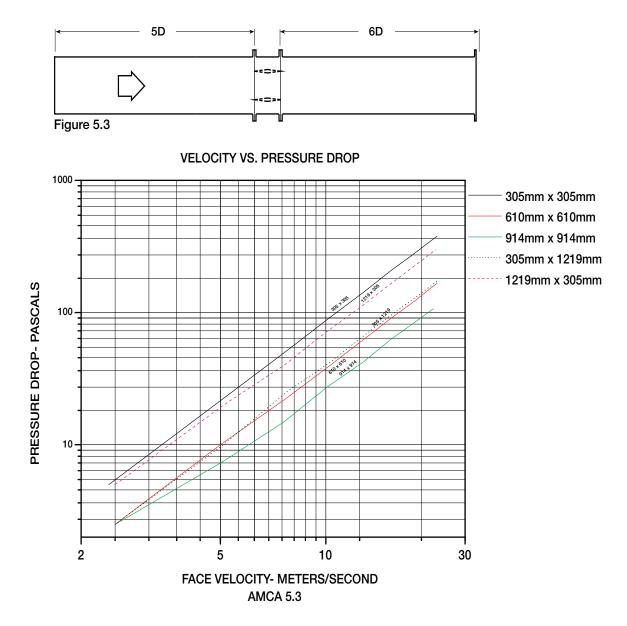
1219mm x 305mm	
Velocity (m/s)	Pressure Drop (Pa)
2.5	8
5.1	27
7.7	57
10.3	105
12.9	164
15.6	242
17.9	316
20.7	424



Greenheck Kunshan Co. Ltd. and Greenheck Fan Corporation certifies that the model FSDGB-211 shown herein is licensed to bear the AMCA Seal. The ratings shown are based on tests and procedures performed in accordance with AMCA Publication 511 and comply with the requirements of the AMCA Certified Ratings Programs. The AMCA Certified Ratings Seal applies to air performance ratings only.

AMCA 5.3 Pressure Drop

FSDGB-211



305mm x 305mm	
Velocity (m/s)	Pressure Drop (Pa)
2.4	5
5.1	22
7.8	52
10.3	92
12.9	145
15.4	209
17.7	274
20.8	379

610mm x 610mm	
Pressure Drop (Pa)	
3	
10	
22	
40	
62	
92	
122	
167	

914mm x 914mm		
Velocity (m/s)	Pressure Drop (Pa)	
2.5	3	
5.1	8	
7.6	15	
10.1	27	
12.8	42	
15.3	62	
17.7	82	
20.3	107	

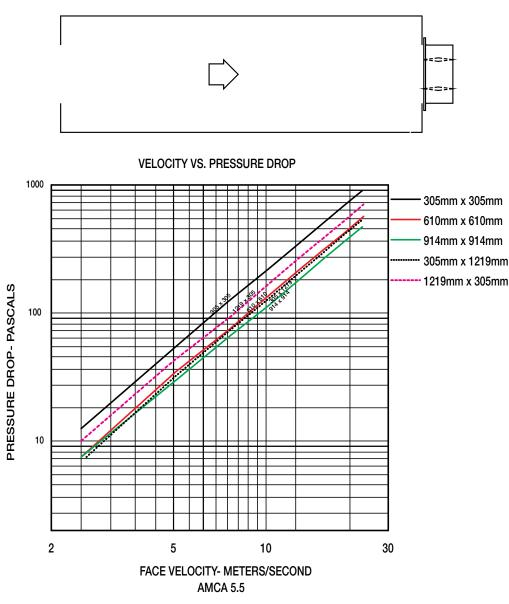
305mm x 1219mm	
Velocity (m/s)	Pressure Drop (Pa)
2.5	3
5.1	10
7.7	25
10.3	42
12.9	67
15.7	100
18.7	140
20.9	174

Γ	1219mm x 305mm	
	Velocity (m/s)	Pressure Drop (Pa)
Γ	2.5	5
	5.1	20
	7.6	40
	10.1	72
	12.7	112
	15.3	164
	18	227
Γ	20.6	299



Greenheck Kunshan Co. Ltd. and Greenheck Fan Corporation certifies that the model FSDGB-211 shown herein is licensed to bear the AMCA Seal. The ratings shown are based on tests and procedures performed in accordance with AMCA Publication 511 and comply with the requirements of the AMCA Certified Ratings Programs. The AMCA Certified Ratings Seal applies to air performance ratings only.

AMCA 5.5 Pressure Drop



305mm x 305mm	
Velocity (m/s)	Pressure Drop (Pa)
2.5	13
5	55
7.5	122
10.2	222
12.7	349
15.4	508
17.9	688
20.6	907

610mm x 610mm		
Velocity (m/s)	Pressure Drop (Pa)	
2.5	8	
5	35	
7.6	75	
10.3	140	
12.8	217	
15.3	309	
17.7	409	
20.8	568	

914mm x 914mm		
Velocity (m/s)	Pressure Drop (Pa)	
2.5	8	
5.1	30	
7.7	67	
10.2	115	
12.9	184	
15.5	269	
18.1	354	
20.6	471	

_		
	305mm x 1219mm	
	Velocity (m/s)	Pressure Drop (Pa)
	2.6	8
	5.1	32
	7.7	75
	10.2	130
	12.7	202
	15.5	301
	18.1	416
	20.6	536
_		

1219mm x 305mm	
Velocity (m/s)	Pressure Drop (Pa)
2.5	1
5	42
7.7	95
10.3	172
12.7	264
15.3	381
17.9	521
20.8	707



Greenheck Kunshan Co. Ltd. and Greenheck Fan Corporation certifies that the model FSDGB-211 shown herein is licensed to bear the AMCA Seal. The ratings shown are based on tests and procedures performed in accordance with AMCA Publication 511 and comply with the requirements of the AMCA Certified Ratings Programs. The AMCA Certified Ratings Seal applies to air performance ratings only. Combination Fire Smoke Dampers meeting the following specifications shall be furnished and installed where shown on plans and/or as described in schedules. Dampers shall meet the requirements of NFPA 80, 90A, 92A, 92B, 101 & 105 and further shall be tested, rated and labeled in accordance with GB 15931 standard.

Each damper/actuator combination shall have a UL555S elevated temperature rating of 280°C minimum and shall be operational and dynamic rated to operate at maximum design air flow at its installed location. Each damper shall be supplied with an appropriate actuator installed by the damper manufacturer at the time of damper fabrication. Damper actuator shall be (specifier select one of the following) electric type for 120 (24 or 230) volt operation.

Damper blades shall be 1.24mm galvanized steel 3V type with three longitudinal grooves for reinforcement. Damper frame shall be galvanized steel formed into a structural hat channel shape with reinforced corners. Bearings shall be sintered bronze sleeve type rotating in extruded holes in the damper frame. Blade edge seals shall be silicone rubber designed to inflate and provide a tighter seal against leakage as pressure on either side of the damper increases. Jamb seals shall be stainless steel compression type. Blades shall be completely symmetrical relative to their axle pivot point, presenting identical resistance to airflow in either direction or pressure on either side of the damper.

The Damper Manufacturer's submittal data shall certify all air performance pressure drop data is licensed in accordance with the AMCA Certified Ratings Program for Test Figures 5.2, 5.3, and 5.5. Damper air performance data shall be developed in accordance with the latest edition of AMCA Standard 500-D. Dampers shall be labeled with the AMCA Air Performance Seal.

Damper must be rated for mounting vertically (with blades running horizontal) or horizontally and be UL 555S rated for leakage and airflow in either direction through the damper. Each damper shall be supplied with a 280°C fusible link.

The basis of design is Greenheck Model FSDGB-211.

